



BLUELIFT B53

B53

ReachMaster launched the Bluelift line in North America in 2010, and since then this line of track-based compact aerial lifts has continued to set one record after another:

The first manufacturer in the world to

- offer a 72 ft. work height unit with an overall length of less than 15 ft
- feature a true hybrid option with combined lithium and combustion engine in this class of units
- offer the most narrow units in its class
- auto centering of boom, go-home features and many more operator aid functions

The latest new feature is an innovative electro-hydraulic system that will allow the operator to use two independent functions at the same time.

With working heights from 35-101 ft., single and double door access combined with hybrid power solutions, the Bluelift line offers an unmatched range of versatile lifts that can be used in- and outdoor. Applications such as general rental, window cleaning, building maintenance and tree care are just a few of the many tasks where the Bluelift line will offer a superior, safer and more efficient solution.

Model

Working height 52' 6"ft Basket height 47ft

Max outreach 24ft3in (507 lbs)

Basket load 507lbs
Basket dims 4ft3in x

Basket dims 4ft3in x 2ft3in
Basket rotation +/-90°
Turret rotation 340°

Height 6ft6in Length (w/o basket) 12ft3in Length (w/ basket) 14ft5in Width (w/o basket) 2ft7in

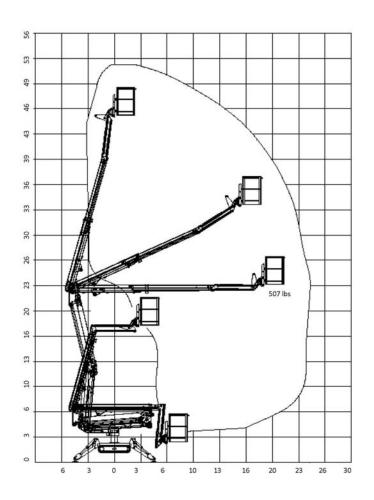
Footprint 9ft10 in x 9ft10in

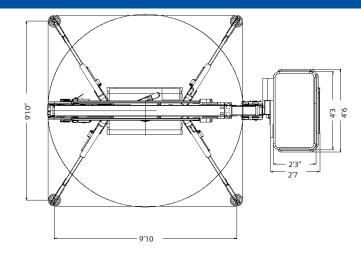
Weight (approx) 4,190 lbs
Max pressure, tracks 8.3psi
Max pressure, footplate 65.4psi
Track size (per track) 44in x 6½in
Foot pad size (per pad) 48½sq in

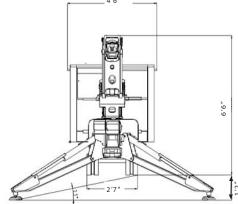
110V drive motor Standard Honda, iGX390 Standard Hatz diesel engine Option Lithium battery Option

We reserve the right to alterations









BESS BLUELIFT

Standard Equipment

Automatic stability & outreach control 180° (+/-90°) basket rotation
Non marking tracks
Air/water to the basket
110V to basket
Self propelled
110V drive motor
Honda iGX390 engine
340° non cont. turret rotation
Manual pump for emergency lowering
Width of only 2ft7in
2 person basket
Cable Remote Control
Automatic turret center stop

Optional Equipment

Adjustable tracks
Hatz diesel engine
Lithium Battery
Hetronic radio remote
Go-home function
Custom paint

Additional Specifications

Boom angle	0°/ +75°
Oil tank capacity	8gal
Max windspeed	28mph
Operating speed	0.9mph
Travel speed	0.9mph
Drive gradability	15%28%
Set-up gradability	10%18%





Ruthmann Reachmaster N.A. LP Toll Free: 866-358-7088 www.ruthmannreachmaster.com