

B35 EB BLUELIFT

The BLUELIFT Series

The BlueLift B35EB is the only lift in the world that can shrink down to a mere 7 ft 8 in long and 2 ft 6 in wide to fit into a standard elevator, not to mention the only lift that safely will allow you to work below level over guard-and handrails. A revolutionary elevator system on the jib provides below level access to otherwise impossible to reach areas.

Powered by a strong lithium battery system the B35EB works with no odor or emission, providing noise free and efficient operation. Specifically designed to tackle maintenance needs in shopping malls, the B35EB is equivalently at home in office buildings, airports, hotels & resorts and museums to name a few applications.

It's reach ratio from negative 6 ft 6 in to positive 35 ft vertical height combined with its remarkable compact and lightweight format makes it the only lift in the world that can gain access to multi-story buildings by use of a standard people elevator.

In short, it is the one-of-a-kind tool that will offer safe reach solutions to maintain the outside of guardrails, handrails, walls to open spaces and areas over and/or adjacent to escalators and stairs.

The Bluelift Series are available in 7 models from 35 ft to 101ft:

- Lithium battery and combustion engine check model availability
- Pass through a single or double door opening
- Set up on uneven surfaces

Model

Working height Max outreach Basket load-max Basket dims Basket rotation

Turret rotation Height Length (w/o basket) Length (w/ basket) Length (w/basket & jib detached)

Width (w/o basket)

Footprint

Weight (approx) Weight (w/basket & jib detached)

Max pressure, tracks Track size(per track) Max pressure foot pad Foot Pad area

Lithium Battery Hetronic Remote

B35EB

34ft 8in 20ft4in/264 lb 440lbs 4ft3in x 2ft3in +/-90°

340° 6ft5in 10ft2in 12ft5in 7ft 8in

2ft10in

8ft11in X 7ft10in 3384 lbs

2854 lbs

5.52 psi 44in x 61/2 in 11.1 psi

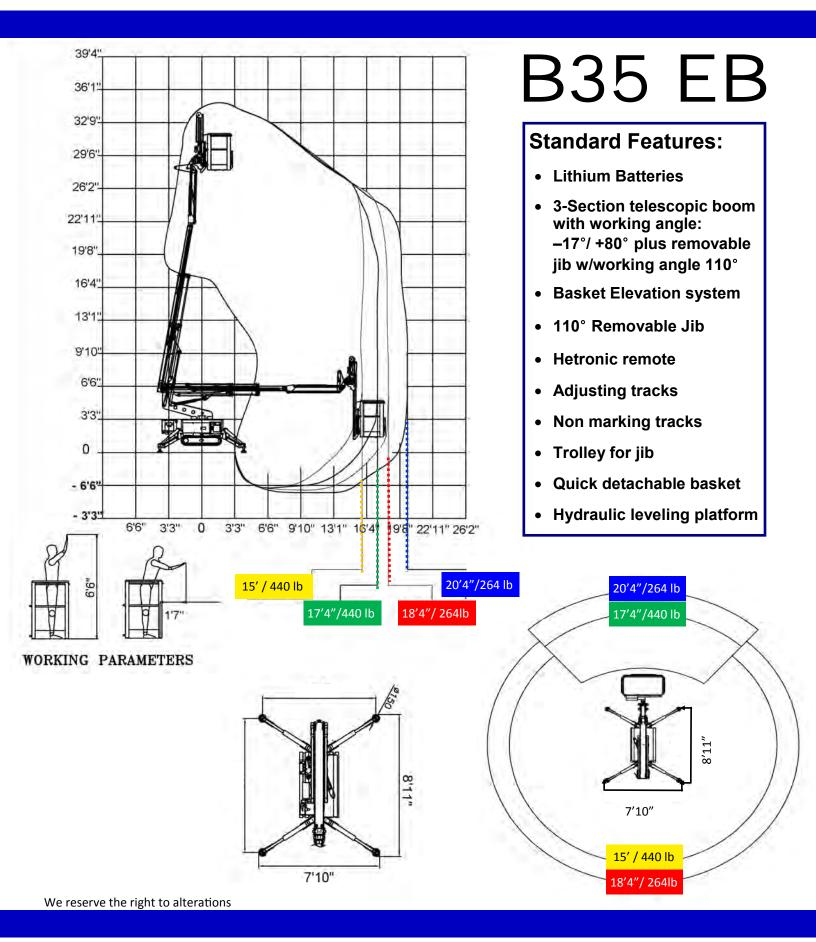
15-3/4in X 15-3/4in

Standard Standard

We reserve the right to alterations

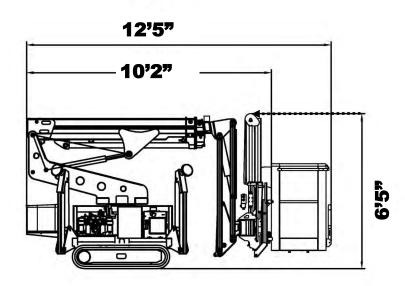


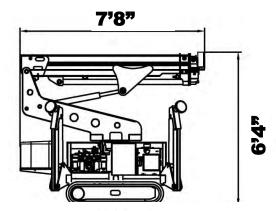


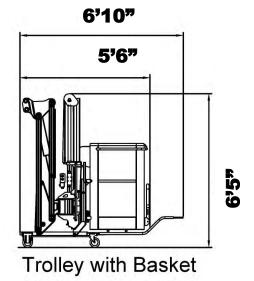




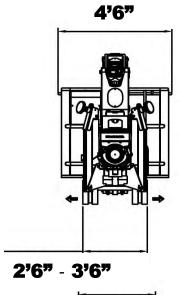









B35 EB





Ruthmann Reachmaster N.A. LP

Toll Free: 866-358-7088 www.ruthmannreachmaster.com